



Customer Name	
Customer Address	
Customer Post Code	
Customer Phone Number	

POOL INFORMATION

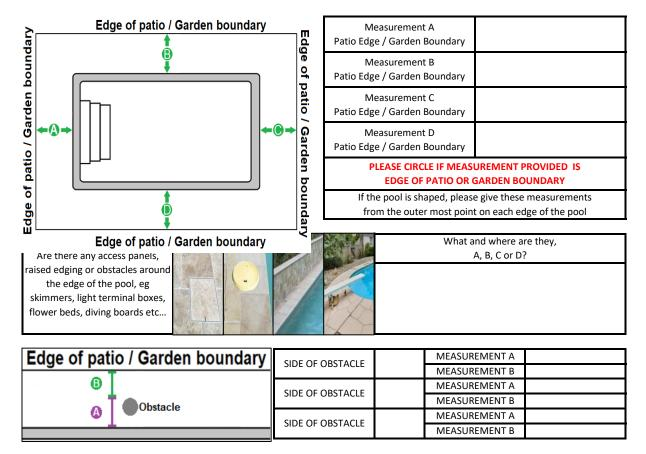
6 All

Rectangular Shape	Roman End
L Form Down	Free Form
L Form Up	PLEASE TICK CORRECT POOL TYPE

Measurement A	For Free Form pools, please ensure you take
	measurements as shown above and indicate in the
Measurement B	sketch below where these have been taken from.

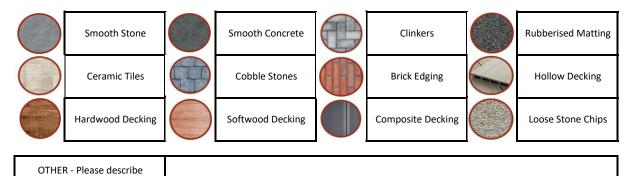
FOR ALL POOL TYPES PLEASE PROVIDE A PHOTO OF THE POOL AND ITS SURROUNDINGS

Is the pool		Does the pool have an		
indoor or outdoor?		existing cover?		
	Traditional Pool	Overflow / Infinity Edge Pool		Mirror Edge Pool
			- Com	



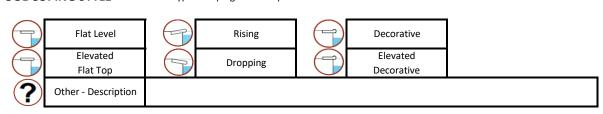
PATIO / POOL SURROUND TYPE

What type of surround does the pool have? PLEASE CIRCLE



POOL COPING STYLE

What type of coping does the pool have? PLEASE CIRCLE



I understand that should I proceed to order and the information given above is incorrect, any resultant site survey carried out on my pool that finds the pool to be incorrectly represented, will result in me being liable to pay the surveying fee of £250 + VAT.

CUSTOMER SIGNATURE	DATE	